

SMD Quartz Crystal Resonator

1. QUARTZ CRYSTAL UNIT SPECIFICATION

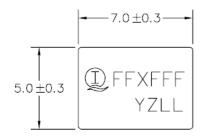
Item	Symbol	Specifications				Remark
item		Min	Туре	Max	Units	Remark
1. Production type		SMD Quartz Crystal Resonator				
2. Holder		SMD	SMD 7.0X5.0		All Quartz	
3. Mode of oscillation		■ Fundamental □ 3 Overtone □ 5 Overtone				
4. Frequency	FL	10	10.000000		MHz	
5. Load capacitance	CL		12		pF	
6. Frequency tolerance	Tol		± 30		ppm	at 25℃ ± 3℃
7. Equivalent resistance	Rs		60		Ω	Max.
8. Working temperature range	TR	_	−10 ~ 60		$^{\circ}$	
9. Freq. Temp. Characteristics	TC		± 30		ppm	working temperature ΔF
10. Drive level	DL		100		μW	
11. Shunt Capacitance	C0	5		pF		
12. Storage temperature range		-4	10 ~ 8	35	$^{\circ}$	
13. Insulation resistance		500		ΜΩ	Min.	
14. Measure Circuit		S&A 250B			π network	
15. Aging			5		ppm/Yr	Max.



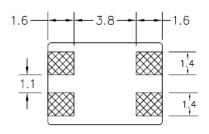
SMD Quartz Crystal Resonator

2. MARKING & DIMENSIONS

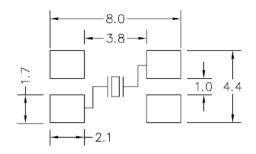
2.1 DIMENSIONS (Unit: mm)





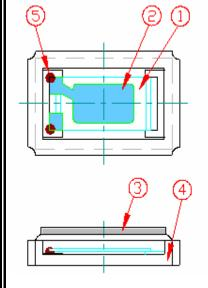


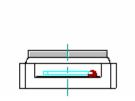




Recommended Land Pattern (Unit: mm)

2.2 INSIDE STRUCTURE





DESCRIPTION			
1	Quartz Blank		
2	Electrode		
3	Lid		
4	Base		
5	Conductive adhesive		







3. CHARACTERISTICS

Units and values indicated with {} in this specification are the former units and the specified values.

Standard atmospheric conditions:

Unless otherwise specified, the standard range of atmospheric conditions for making measurements and tests is as follows:

Ambient temperature: 15°C to 35°C

Relative humidity: 25% to 85%

Air pressure: 86 to 106 kPa

If there is any doubt about the results, measurements shall be made within the following limits:

Ambient temperature : 25 ℃ ±1 ℃

Relative humidity: 63% to 67%

Air pressure: 86 to 106 kPa

Operating temperature range:

The operating temperature range is the range of ambient temperatures at which the quartz crystal oscillator can be stored without damage. Conditions are as specified elsewhere on these specifications.

Operating temperature range: -10°C to +60°C

Storage temperature range:

The storage temperature range is the range of ambient temperatures at which the quartz crystal oscillator can be stored without damage. Conditions are as specified elsewhere on these specifications.

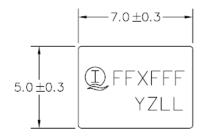
Storage temperature range: -40 $^{\circ}$ C to +85 $^{\circ}$ C



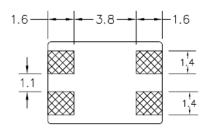
SMD Quartz Crystal Resonator

2. MARKING & DIMENSIONS

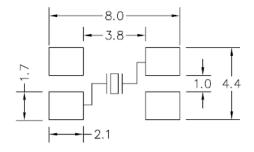
2.1 DIMENSIONS (Unit: mm)





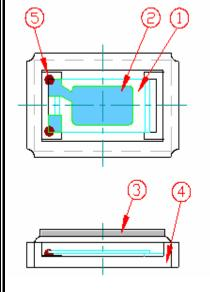


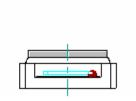




Recommended Land Pattern (Unit: mm)

2.2 INSIDE STRUCTURE





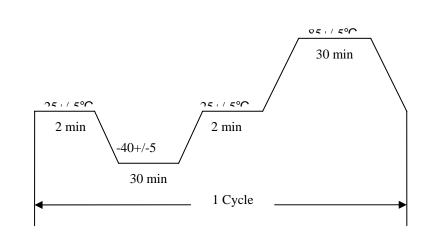
DESCRIPTION			
1	Quartz Blank		
2	Electrode		
3	Lid		
4	Base		
5	Conductive adhesive		



3.2 Environmental characteristics

Provided that measurement shall be carried out after letting it alone in the room temperature for 1h.

Item		Specifications		
1	Humidity	It alone at 40℃±2℃ in humidity of 90~95% for 48h.		
2	Storage in Low	It alone at –40℃± 2℃ for 240h.		
2	Temperature	it alone at $-40 \odot \pm 2 \odot$ for 240ff.		
3	Storage in High	It alone at 85℃± 2℃ for 240h.		
3	Temperature	It alone at 85 C ± 2 C 101 24011.		
4	Temperature	The following temperature cycle (10 cycles). Refer to below Fig. Temperature		
4	Cycle	shift from low to high, high to low shall be done in 1 ℃/min.		

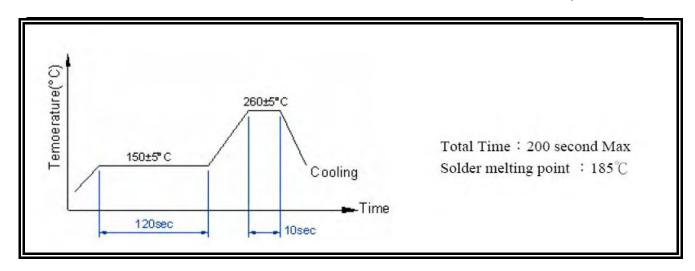


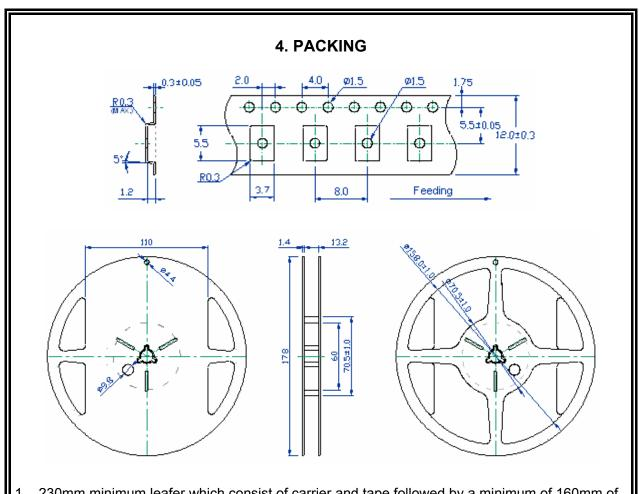
*Frequency variation shall be within +/-5ppm and equivalent resistance less than ±15% max. after the test. Note: Measuring the frequency should be done after keeping test samples at room temperature for 24 hours.

3.3 SUGGESTED IR REFLOW PROFILE



SMD Quartz Crystal Resonator

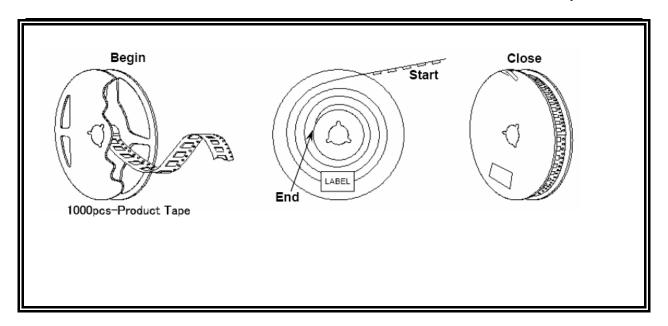




- 1. 230mm minimum leafer which consist of carrier and tape followed by a minimum of 160mm of empty carrier tape sealed with cover tape.
- 2. 160mm minimum trailer of empty carrier tape sealed with cover tape.



SMD Quartz Crystal Resonator



5. Note

- 1. Only the lead should be heated when soldering.
 - In case that the package temperature is exceeding 150°C, it may impair the crystal or may cause the crystal quartz to destroy.
- 2. Pulling the lead strongly may cause cracking of the hermetic grass seal bending the lead closely from the case may also cause same problem, so when the lead needs to be bent, please leave move than 05.mm of lead from the case.
- 3. Too much shock or vibration is not allowed. According to conditions such as machine shock during the assembly, the internal quartz crystal might be damaged.
 - Please check your conditions carefully when using it in advance.
- 4. Don't storage or use in the environment that temperature may change rapidly to avoid the condensation. And also we recommend to storage the products in the normal environment. (Temperature, humidity)
- 5. This product can be subjected to ultrasonic cleaning. However, since the oscillator may be affected depending on the condition, be sure to check it.
- 6. Applying excessive drive level to the quartz crystal may cause deterioration for characteristics or damage.
 - Circuit design must be such as to maintain a proper drive level.
- 7. Unless adequate negative resistance is allocated in the oscillation circuit, startup time of



SMD Quartz Crystal Resonator

oscillation may be increased or no oscillation may occur. In order to avoid this, provide enough negative resistance in the circuitry design.